

#### **Overview**

Intelligent Processing. Serious Power.



#### **Features**

- High power and efficient design: 1200W (Stereo, into  $4\Omega$ )
- Driven by a newly developed Class-D amplifier engine.
- Stable 2-ohm drive capability.
- Supremely efficient amplifiers with low noise, reliable protection features.
- Amp Mode allows the user to configure the system without difficulty by selecting the input routing and output routing.
- Sophisticated signal processing allowing users to achieve consistent clarity and high-quality sound for either front-of-house or monitor configurations.
- Eight programmable presets for instant recall and reduced setup time that can be saved to a USB thumb drive and shared with other PX amplifiers.
- Presets specifically tuned for each model in Yamaha's extensive lineup of passive speakers.
- A variety of input and output terminals.
- Panel locking function to keep your settings safe.



# **Specifications**

## **General Specifications**

|  |                                    | 100V model  | 120V model  | 220V-240V model                                 |
|--|------------------------------------|---|---|---|
| Amplifier Class  |                                    | Class D, Balanced output c  | ircuit (BTL)  |   |
| Output Power<br>(1kHz Non-clip 20msec Burst<br>Both Channels Driven) | 8Ω                                 | 1000W x 2   | 1000W x 2   | 1000W x 2                                       |
|  | 4Ω                                 | 1200W x 2   | 1200W x 2   | 1200W x 2                                       |
|  | 2Ω                                 | 700W x 2  | 700W x 2  | 700W x 2  |
|  | 8Ω/Power Boost Mode                | -   | -   | -   |
|  | 4Ω/Power Boost Mode                | -   | -   | -   |
| Sampling Frequency Rate  | Internal                           | 48kHz   |   |   |
| A/D D/A Converters   |                                    | AD/DA: 24-bit linear, 128 times over sampling   |   |   |
| Total Harmonic Distortion  |                                    | 0.1% (1kHz, 10W), 0.3% (1kHz, Half power)   |   |   |
| Frequency Response   |                                    | ±1.0dB (1W, 8Ω, 20Hz to 20kHz)  |   |   |
| S/N Ratio  |                                    | 101dB (A-weighted, $8\Omega$ , Gain setting = $+14dBu$ )  |   |   |
| Crosstalk  |                                    | Less than -60dB (Half Power, 8Ω, 1kHz, Vol max input 150Ω shunt)  |   |   |
| Voltage Gain/Sensitivity   | 8Ω Volume Max                      | 32.0dB/+9.3dBu (Gain setting: 32dB), 26.0dB/+15.3dBu (Gain setting: 26dB), 37.3dB/+4dBu (Gain setting: +4dBu), 27.3dB/+14dBu (Gain setting: +14dBu)   |   |   |
|  | 8Ω Volume Max/<br>Power Boost Mode | -   |   |   |
| Maximum Input Voltage  |                                    | +24dBu  |   |   |
| Input Impedance  |                                    | $20$ k $\Omega$ (Balance), $10$ k $\Omega$ (Unbalance)  |   |   |
| I/O Connectors   | Line Input                         | XLR-3-31 x 2, 1/4" PHONE (TRS) x 2  |   |   |
|  | Speaker Output                     | Neutrik speakON NL4 x 2, Binding post x 2 pairs, 1/4" PHONE (TS) x 2  |   |   |
|  | Others                             | USB 2.0 Standard-A Connector (Female) for Save/Load, Speaker preset update, Firmware update with USB memory; AC inlet x1 with AC cord clamp   |   |   |
| Indicators   |                                    | POWER x 1 (Green), ALERT x 1 (Red), USB x 1 (Green), PROTECT x 2 (Red), CLIP/LIMIT x 2 (Red), SIGNAL x 2 (Green) Auto LED off feature   |   |   |
| Processors   |                                    | Input summing; D-CONTOUR (FOH/MAIN, MONITOR, OFF); Delay (0 - 74msec);<br>HPF/LPF (cutoff frequency 20Hz~20kHz with polarity control); Speaker Processor (6 band PEQ* + Limiter + Delay)  |   |   |
| Latency  |                                    | 1.5 msec (Analog Input to Speakers)   |   |   |
| Presets  |                                    | 8 user amplifier presets (Factory preset: Speaker presets for Yamaha passive speakers)  |   |   |
| Protection Circuit   | Load Protection                    | POWER switch on/off: Output mute; Output voltage protection: Over voltage limiter, user configurable by wattage and speaker preset; DC-fault: Power Supply shutdown (NOT restored automatically)  |   |   |
|  | Amplifier Protection               | Thermal: Output limiter (Restored automatically) — Output mute (Restored automatically); Over current: Output mute (Restored automatically); Over voltage: Output limiter (Restored automatically); Integrated Power Limit: Output limiter (Restored automatically) |   |   |
|  | Power Supply Protection            | Thermal: Output limiter (Restored automatically) → Power supply shutdown; Over voltage: Power supply shutdown; Over current: Power supply shutdown  |   |   |
| Cooling  |                                    | 16 step variable speed fan x 2, front to rear airflow   |   |   |
| Power Requirements   |                                    |   | nase; 100V 50Hz/60Hz, 120V 60Hz, 22<br>ted power voltage +/- 10% voltage. | 20V-240V 50Hz/60Hz                              |
| Power Consumption  |                                    | 310W (1/8 MAX power, $4\Omega$ , Pink noise at all channels), 60W ( $4\Omega$ , Idling)   |   |   |
| Dimensions (W x H x D)   |                                    | 480mm x 88mm x 388mm (18-7/8" x 3-7/16" x 15-2/8") (2U)   |   |   |
| Net Weight   |                                    | 7.4 kg (16.31 lbs)  |   |   |
| Accessories  |                                    | USB cover, Owner's Manual, Specification sheet, AC cable (2.0m) x 1   |   |   |
| Others   |                                    | USB 2.0 Standard-A Conne<br>AC inlet x 1 with AC cord cl  |   | preset update, Firmware update with USB memory; |

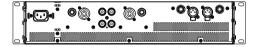
### **Speaker Processing**


| Fullrange | A10, A12, A12M, A15, CBR10, CBR12, CBR15, Club112V, Club115V, Club215V, ClubM10V, IF211264, IF211295, IF211299, IF2112AS, IF2112M64, IF2112M95, IF2112M99, IF211564, IF211595, IF211599, IF2115AS, IF2115M64, IF2115M95, IF2115M99, IF2108, IF2208, NSAW392, NSAW592, NSAW992, R12M, R15M, R112, R115, R215, VS4, VS6, VXC4, VXC6, VXC8, VXS5, VXS8 |
|-----------|---|
| Subwoofer | A15W, ClubSW115V, ClubSW118V, ClubSW218V, IS1112, IS1118, IS1215, IS1218, R118W, VXS10S   |
| Bi-AMP    | IF211264, IF211295, IF211299, IF2112AS, IF2112M64, IF2112M95, IF2112M99, IF211564, IF211599, IF2115AS, IF2115M64, IF2115M95, IF2115M99, IF311564, IF311595, IH200064, IH200095  |

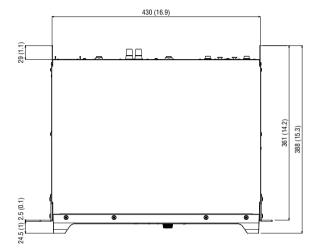



# **Dimensions**

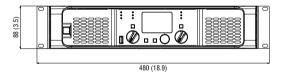
Unit: mm (inch)













# **Architectural and Engineering Specifications**

#### ■ 120V

The two-channel power amplifier shall use digital class-D circuit and provide two channels of amplification. The amplifier shall meet the following performance criteria. Power output with both channels driven shall be a 700W per channel with a 2 ohm load, 1200W per channel with a 4 ohm load, 1000W with an 8 ohm load at 1kHz Non-clip 20msec Burst. The power amplifier shall be capable of operation from a 120V, 60Hz line. Total harmonic distortion (THD+N) shall be less than 0.1% at 1kHz, 10W, and 0.3% at 1kHz, Half power. Frequency response shall be from 20Hz to 20kHz (MAX and TYP: +1dB, MIN: -1dB) at 8 ohm, Po=1W. Input shall be electronically balanced, with a minimum impedance of 20 kohm balanced and 10 kohm unbalanced. The voltage gain shall be 32dB, 26dB, 37.3dB, or 27.3dB and the input sensitivity at 8 ohms shall be +9.3dBu at 32dB voltage gain, +15.3dBu at 26dB voltage gain, +4dBu at 37.3dB voltage gain and +14dBu at 27.3dB voltage gain. Maximum input voltage shall be +24dBu. The unweighted signal to noise ratio over the range of 20Hz - 20kHz shall exceed 101dB, referenced to +14dBu at 8 ohm (A weighted). The built in protection circuitry shall monitor below,

Load protection: POWER switch on/off: Output mute; Output voltage protection: Over voltage limiter, user configurable by wattage and speaker preset; DC-fault: Power Supply shutdown (NOT restored automatically)

Amplifier protection: Thermal: Output limiter (Restored automatically) → Output mute (Restored automatically); Over current: Output mute (Restored automatically); Over voltage: Output limiter (Restored automatically); Integrated Power Limit: Output limiter (Restored automatically) Power supply protection: Thermal: Output limiter (Restored automatically) → Power supply shutdown; Over voltage: Power supply shutdown; Over current: Power supply shutdown

The amplifier shall employ two 16 step variable speed fan, front to rear airflow. The built in processors shall have input summing, delay, HPF/LPF, and Speaker Processor. The amplifier have 8 user amplifier preset function. The front panel shall have a recessed AC power switch, and a LED indicator. The LED indicators shall indicate POWER, ALERT, USB, PROTECTION, CLIP/LIMIT and SIGNAL condition. The front-panel shall have two 31-step volume knobs (one per ch). The front-panel shall have menu, back, and A/B keys. The front-panel shall have main knob. The front panel shall have a USB 2.0 standard-A connector (Female). Rear panel input connectors shall be a XLR, 1/4" PHONE (TRS) for each channel. The XLR input shall be wired with pin 2 hot. Rear panel output connectors shall be a speakON, binding post and 1/4" PHONE (TS) for each channel. It shall use only two standard rack-spaces and its dimensions shall be 480 mm W x 388 mm D x 88 mm H (18-7/8" x 15-2/8" x 3-7/16"). Weight shall be 7.4 kg (16.31 lbs). The amplifier shall be YAMAHA PX10.

#### ■ 220-240V

The two-channel power amplifier shall use digital class-D circuit and provide two channels of amplification. The amplifier shall meet the following performance criteria. Power output with both channels driven shall be a 700W per channel with a 2 ohm load, 1200W per channel with a 4 ohm load, 1000W with an 8 ohm load at 1kHz Non-clip 20msec Burst. The power amplifier shall be capable of operation from a 220-240V, 50/60Hz line. Total harmonic distortion (THD+N) shall be less than 0.1% at 1kHz, 10W, and 0.3% at 1kHz, Half power. Frequency response shall be from 20Hz to 20kHz (MAX and TYP: +1dB, MIN: -1dB) at 8 ohm, Po=1W. Input shall be electronically balanced, with a minimum impedance of 20 kohm balanced and 10 kohm unbalanced. The voltage gain shall be 32dB, 26dB, 37.3dB, or 27.3dB and the input sensitivity at 8 ohms shall be +9.3dBu at 32dB voltage gain, +15.3dBu at 26dB voltage gain, +4dBu at 37.3dB voltage gain and +14dBu at 27.3dB voltage gain. Maximum input voltage shall be +24dBu. The unweighted signal to noise ratio over the range of 20Hz - 20kHz shall exceed 101dB, referenced to +14dBu at 8 ohm (A weighted). The built in protection circuitry shall monitor below,

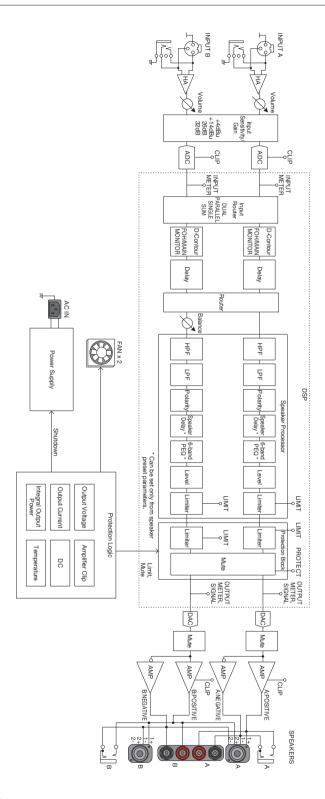
Load protection: POWER switch on/off: Output mute; Output voltage protection: Over voltage limiter, user configurable by wattage and speaker preset; DC-fault: Power Supply shutdown (NOT restored automatically)

Amplifier protection: Thermal: Output limiter (Restored automatically)  $\rightarrow$  Output mute (Restored automatically); Over current: Output mute (Restored automatically); Over voltage: Output limiter (Restored automatically); Integrated Power Limit: Output limiter (Restored automatically) Power supply protection: Thermal: Output limiter (Restored automatically)  $\rightarrow$  Power supply shutdown; Over voltage: Power supply shutdown; Over current: Power supply shutdown

The amplifier shall employ two 16 step variable speed fan, front to rear airflow. The built in processors shall have input summing, delay, HPF/LPF, and Speaker Processor. The amplifier have 8 user amplifier preset function. The front panel shall have a recessed AC power switch, and a LED indicator. The LED indicators shall indicate POWER, ALERT, USB, PROTECTION, CLIP/LIMIT and SIGNAL condition. The front-panel shall have two 31-step volume knobs (one per ch). The front-panel shall have menu, back, and A/B keys. The front-panel shall have main knob. The front panel shall have a USB 2.0 standard-A connector (Female). Rear panel input connectors shall be a XLR, 1/4" PHONE (TRS) for each channel. The XLR input shall be wired with pin 2 hot. Rear panel output connectors shall be a speakON, binding post and 1/4" PHONE (TS) for each channel. It shall use only two standard rack-spaces and its dimensions shall be 480 mm W x 388 mm D x 88 mm H (18-7/8" x 15-2/8" x 3-7/16"). Weight shall be 7.4 kg (16.31 lbs). The amplifier shall be YAMAHA PX10.



# **Block Diagrams**



<sup>\*</sup>All information subject to change without notice.

YAMAHA CORPORATION P.O.BOX 1, Hamamatsu Japan www.yamaha.com/proaudio/

<sup>\*</sup>All trademarks and registered trademarks are property of their respective owners. Created in October, 2017